

Daily Derivatives & Market Report





CONTENTS

Pg No.	Particulars
3	Market Summary
4	Nifty Futures – Derivatives Snap
5	Activity in Nifty Options
6	What do Nifty Technicals suggest
	Disclaimer



Market Summary

Domestic Indices	Close	Points	% Chg
SENSEX	28864.7	103.1	0.36
NIFTY	8926.9	19.05	0.21
MIDCAP	13506.9	-78.4	-0.58
SMLCAP	13573.0	-78.88	-0.58
BSEFMC	8834.4	-11.08	-0.13
AUTO	21767.8	-11.90	-0.05
POWER	2219.9	-28.72	-1.28
REALTY	1465.0	-2.77	-0.19
BSE IT	102046	-175.2	-1.69
BANKEX	23807.5	56.37	0.24
OILGAS	13659.7	238.1	1.77
METAL	11828.7	-60.10	-0.51

Currency Futures	Close	Pre. Pts	% Chg
23-Feb-16 EUR-INR	70.40	71.19	-1.05
23-Feb-16 USD-INR	66.98	66.97	0.03
23-Feb-16 GBP-INR	83.42	83.53	-0.11
23-Feb-16 JPY-INR	59.30	59.24	0.15

Advance/ Decline	Adv	Dec	Un Ch.
NSE	540	1098	71
BSE	1085	1777	172

FII/DII Capital Mkt*	Buy	Sell	Net
FII	5861	6120	(259)
DII	3706	2788	918

*NOTE: - FII AND DII data figure is provisional

Market Commentary

Indian benchmark indices edged higher for the fifth consecutive session on Wednesday on account of short-covering by investors ahead of February month F&O expiry on Thursday. Besides, Index heavyweight Reliance Industries, which helped the markets to remain in green till last, made its presence felt by surging around eleven percent in the session, as investors cheered the company's move to end free telecom services on its Jio platform and start charging customers from April 1. Jio is seeking to retain customers through special prime memberships at a one-time fee of Rs 99 and Rs 303 a month for unlimited voice, data and content, Furthermore, the country's third largest private sector lender, Axis bank, gained as much as 3.9 percent, after the report that the government has no plan as of now to exit Axis Bank via SUUTI. Sentiments got some support with a private report stating that India's millennial population is a massive disruptive force and driven by this supportive demographics along with government's policy action, Indian economy is likely to reach \$ 5 trillion by 2025. Market participants got some comfort as Prime Minister Narendra Modi urged the United States to keep an open mind on admitting skilled Indian workers, in comments that pushed back against Republican President Donald Trump's 'America First' rhetoric on jobs.

On the global front, Asian markets ended mostly higher on Wednesday, getting little push from Wall Street's record high overnight, investors awaited the Fed's latest meeting minutes due later in the day for clues about the U.S. central bank's views on interest rates.

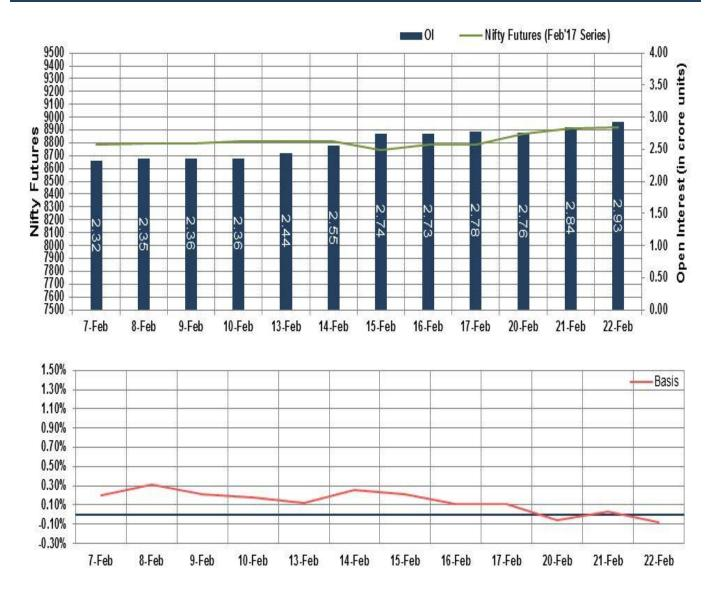
Market Turnover & FII Derivative Data

Market TO	Current	Previous	Net%
BSE CASH	3576	3018	18
NSE CASH	26464	22346	18
NSE FO	681672	514688	32

FII Derivatives	Buy	Sell	Net
Ind. Futures	5893	6165	(272)
Ind. Options	59439	62387	(2948)
Stk. Futures	29074	28768	306
Stk. Options	8767	8918	(151)

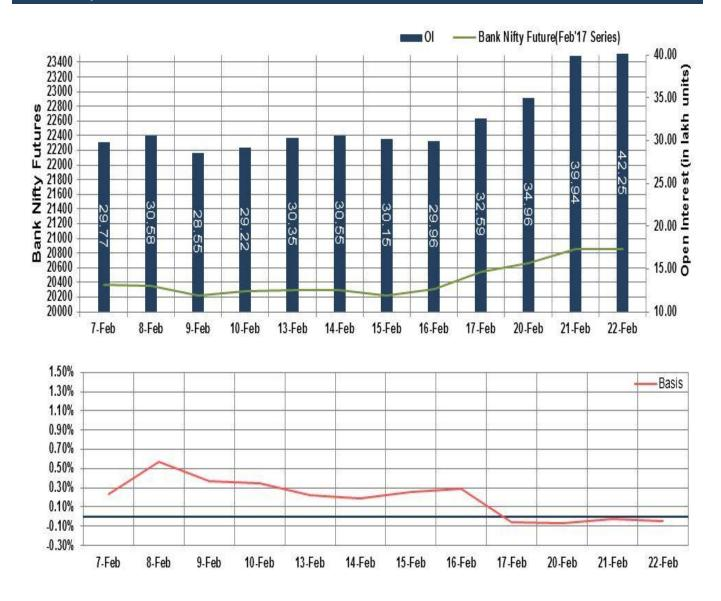


Nifty Futures



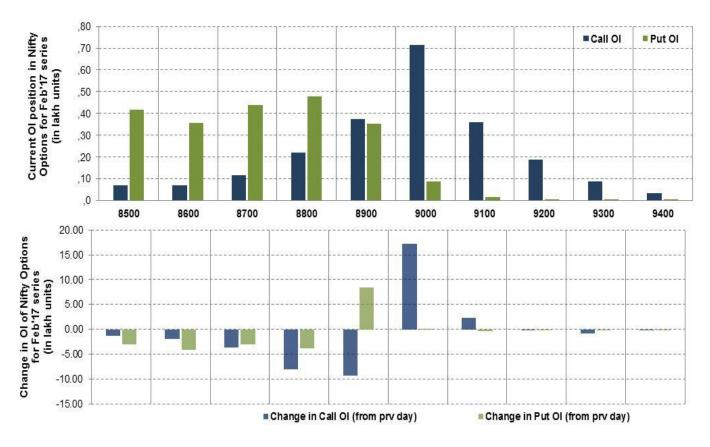


Bank Nifty Futures





Nifty Options



Note – Change in OI of Nifty Options refers to change from previous trading day Source-NSE, SIHL Derivatives Research (Institutional Equities)

- → Among Nifty calls 9,000 SP from the Feb month expiry was the most active call with an addition of 1.72 million in open interest.
- → Among Nifty puts, 8,800 SP from the Feb month expiry was the most active put with a reduction of 0.37 million open interests.
- → The maximum OI outstanding for Calls was at 9,000 SP (7.14mn) and that for Puts was at 8,800 SP (4.78mn).



Nifty Technicals & Indices Levels



Nifty Cash prices have settled at 8926.9 up by 0.21% from its previous close. On the upper side it has resistance of 8950 and 9000 levels, While lower side it has support of 8850 and 8800 levels. Intraday traders should be cautious and take position accordingly.

	Source-Spider, SIHL Research (Institutional Equities					stitutional Equities)
Pivot	CMP	R2	R1	Pivot	S1	S2
Nifty	8927	8986.5	8956.7	8931	8901.2	8875.5
Sensex	28865	29046.7	28955.7	28873	28781.5	28698.3
Nifty Futures	8920	8982.5	8951.3	8926	8895.2	8870.4
Bank Nifty	20868	21014.1	20941.3	20885	20812.7	20756.9
CNX IT	10515	10764.2	10639.5	10568	10443.6	10372.3

Wednesday, February 22, 2017



Fresh Longs↑Open Interest↑Pr						
Script	Prev. OI	Cur. OI	% Chg. Ol	LTP	Price % Chg	
-	-	-	-	-	-	
-	-	-	-	-	-	
-	-	-	-	-	-	
-	-	-	-	-	-	
Short-Covering + Open Interest*	Price					
Script	Prev. OI	Cur. OI	% Chg. Ol	LTP	Price % Chg	
KTKBANK	13,098,000	7,146,375	-45.44	127.85	4.24	
JINDALSTEL	31,851,000	16,983,000	-46.68	110.00	0.36	
UNIONBANK	13136000	6688000	-49.09	147.60	1.69	
BPCL	8229600	4014000	-51.22	714.60	1.36	
Fresh Shorts ↑ Open Interest ↓ P						
Script	Prev. OI	Cur. OI	% Chg. Ol	LTP	Price % Chg	
NIITTECH	628,500	631,500	0.48	419.75	-1.12	
-	-	-	-	-	-	
-	-	-	-	-	-	
-	-	-	-	-	-	
Long Unwinding + Open Interest + Price						
Script	Prev. OI	Cur. OI	% Chg. OI	LTP	Price % Chg	
CANBK	10,291,310	5,144,112	-50.01	292.00	-0.83	
IDFC	61,340,400	30,307,200	-50.59	53.35	-1.57	
TV18BRDCST	64,226,000	30,481,000	-52.54	40.00	-0.12	
PTC	15,000,000	6,248,000	-58.35	90.30	-2.17	



Disclaimer:

The Information provided by SMS or in newsletter or in any document has been prepared by Shah Investor's Home Ltd (SIHL). The Information provided by SMS or in newsletter does not constitute an offer or solicitation for the purchase or sale of any financial instrument or as an official confirmation of any transaction. The information contained herein is from publicly available data or other sources believed to be reliable, but we do not represent that it is accurate or complete and it should not be relied on as such. SIHL or any of its affiliates/ group companies shall not be in any way responsible for any loss or damage that may arise to any person from any inadvertent error in the information contained in this report or SMS. This Information provided by SMS, reports or in newsletter is provided for assistance only and is not intended to be and must not alone be taken as the basis for an investment decision. The user assumes the entire risk of any use made of this information. Each recipient of this Information provided by SMS, report or in newsletter should make such investigation as it deems necessary to arrive at an independent evaluation of an investment in the securities of companies referred to in this information provided by SMS, report or in newsletter should make such investigation provided by SMS, report or in newsletter should make such investigation provided by SMS, report or in newsletter should make such investigation provided by SMS, report or in newsletter (including the merits and risks of such investment. The investment discussed or views expressed may not be suitable for all investors. This information is strictly confidential and is being furnished to you solely for your information.

The information should not be reproduced or redistributed or passed on directly or indirectly in any form to any other person or published, copied, in whole or in part, for any purpose. The information provided by report or SMS is not directed or intended for distribution to, or use by, any person or entity who is a citizen or resident of or located in any locality, state, country or other jurisdiction, where such distribution, publication, availability or use would be contrary to law, regulation or which would subject SIHL and affiliates/ group companies to any registration or licensing requirements within such jurisdiction. The distribution provided by SMS or in newsletter in certain jurisdictions may be restricted by law, and persons in whose possession this Information provided by SMS, report or in newsletter is as of the date of the issue date of report or the date on which SMS provided and there can be no assurance that future results or events will be consistent with this information. This information is subject to change without any prior notice. SIHL reserves the right to make modifications and alterations to this statement as may be required from time to time. However, SIHL is under no obligation to update or keep the information current.

Nevertheless, SIHL is committed to providing independent and transparent recommendation to its client and would be happy to provide any information in response to specific client queries. Neither SIHL nor any of its affiliates, group companies, directors, employees, agents or representatives shall be liable for any damages whether direct, indirect, special or consequential including lost revenue or lost profits that may arise from or in connection with the use of the information. Past performance is not necessarily a guide to future performance. The disclosures of interest statements incorporated in the Information provided by SMS, report or in newsletter are provided solely to enhance the transparency and should not be treated as endorsement of the views expressed in the report. The analyst for this report certifies that all of the views expressed in this report companies and its or their securities, and no part of his or her compensation was, is or will be, directly or indirectly related to specific recommendations or views expressed in this report.

About Us:

Shah Investor's Home Ltd (SIHL) is an ISO 9001:2008 Certified financial Services Company established in 1994 at Ahmadabad, Gujarat. Customer satisfaction is guaranteed through our diversified product portfolio, professional management and customer first attitude. SIHL was the first broking house in Gujarat with membership in National Securities Depository Ltd (NSDL) and was the first broking name providing services in NSE F&O in Ahmedabad. Today, SIHL ranks among the top most players in Gujarat in retail stock broking area with 45 branches, 350 franchisee across India and providing service to more than 1,25,000 clients.